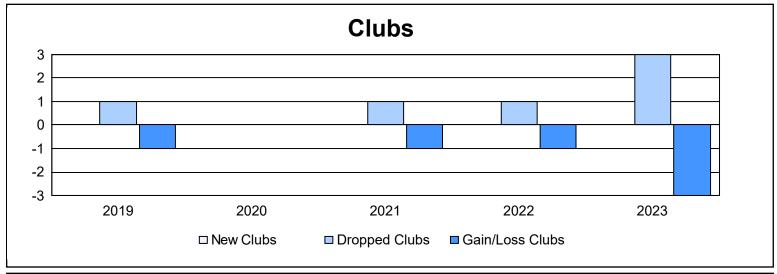
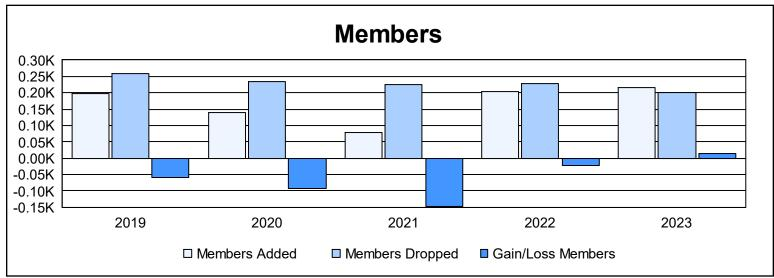
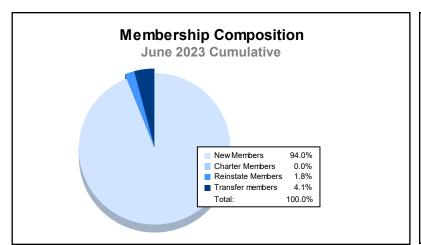
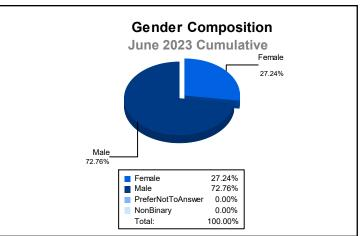
District 106 B As of June 2023 Cumulative

Year	New Clubs	Dropped Clubs	Gain/ Loss Clubs	New Members	Charter Members	Reinstate Members	Transfer Members	Total Member Added	Total Members Dropped	Gain/ Loss Members
2018-2019	0	1	-1	192	1	1	5	199	259	-60
2019-2020	0	0	0	135	1	1	4	141	234	-93
2020-2021	0	1	-1	74	0	1	2	77	226	-149
2021-2022	0	1	-1	188	2	1	13	204	227	-23
2022-2023	0	3	-3	204	0	4	9	217	202	15
Average	0	1	-1	159	1	2	7	168	230	-62









MBR0065 Page 2 of 2 3/6/2024 2:30:43PM